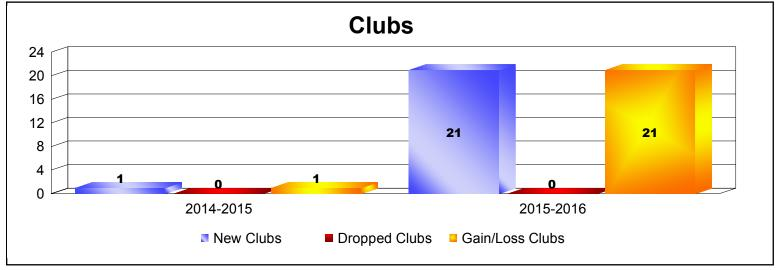
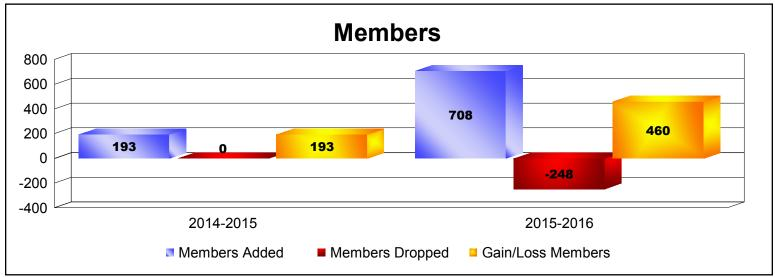
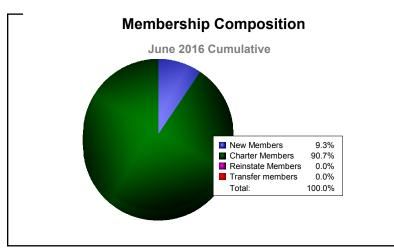
District 392

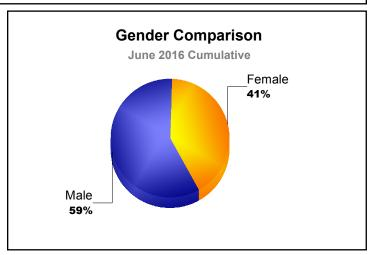
As of June 2016 Cumulative

Year	New Clubs	Dropped Clubs	Gain/ Loss Clubs	New Members	Charter Members	Reinstate Members	Transfer Members	Total Member Added	Total Members Dropped	Gain/ Loss Members
2014-2015	1	0	1	0	193	0	0	193	0	193
2015-2016	21	0	21	66	642	0	0	708	-248	460
Average	11	0	11	33	418	0	0	451	-124	327









MBR0065 Page 1 of 1 9/15/2016 10:45:40AM